



Cryopreserved Embryo Transfer

There are two methods [hormone replacement cycle, natural (ovulation) cycle] used to transfer cryopreserved fertilized eggs. There is no difference in pregnancy rates between the methods. Upon consultation with the attending physician, the procedure is determined based on the lifestyle, menstrual cycle etc., of the patient.

Day 2-3 of menstruation

The method will be determined in a consultation. Blood sampling and a pelvic examination (ultrasound) may be performed depending on your condition.

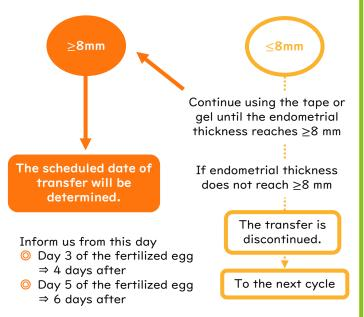
Hormone replacement cycle

estrogen hormone will be prescribed (consultation on use of tape or gel).

Day 8-10 of menstruation

Ultrasound (endometrial thickness is measured)

Endometrial thickness is



- If convenient for you, the day of transfer can be shifted by 2 or 3 days. However, the transfer cannot be performed on a day earlier than the shortest transfer day.
- Progesterone vaginal suppository and/or injections will be started.

Natural (ovulation) cycle

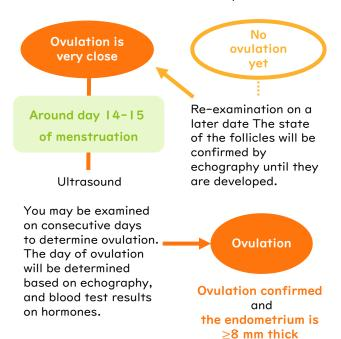
for those who need an ovulation inducer, an oral drug or injection schedule will be determined.

Basically, the examination and treatment are at your expense.

Day 12-13 of menstruation

Ultrasound (endometrial thickness is measured)

The size of the follicle is measured to predict ovulation



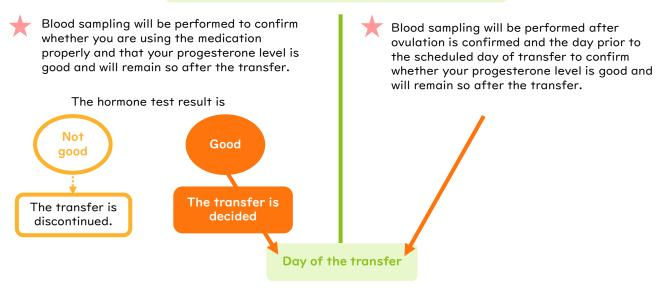
Note

- O If the endometrium is ≤8 mm, the transfer will be discontinued.
- The day of the transfer cannot be changed.
- Supplementation of progesterone can be done by injection or oral drug treatment.
- If the transfer falls on a day that the clinic is closed, the transfer will be discontinued.





One or 2 days before the scheduled day of transfer



Date and time to arrive at the hospital on the day of the transfer

Mon, Tue, Wed, Fri & Sat 13:30 Thursday 13:00

- The time of the transfer cannot be changed. The entire procedure will take about one hour.
- O Children are not allowed to accompany you.

From the day of the transfer, the assessment day will be

- O Day 3 of the transfer ⇒ after II days
- \bigcirc Day 5 of the transfer \Rightarrow after 9 days

Assessment will be based on the blood test results

Pregnancy assessment day



Blood sampling

There is a wait time of about 40 min on the day of blood sampling, so please come in the morning by 11:30 AM. If you plan to come in the afternoon, please come by 18:00 (by 16:00 on Saturdays).

- Those whose pregnancy assessment is positive for pregnancy will continue to be examined about twice a week for about one month after the confirmation.
- Moreover, the hormone treatment will be continued for another 4 weeks after the pregnancy assessment.

Hormone replacement cycle	Natural cycle (ovulation cycle)
For all patients	Those with a relatively normal menstrual cycle, and can personally confirm the building of their endometrium.
The schedule can be easily adjusted and the day of transfer can likely be changed to a desired date.	The frequency of hospital visits before and after ovulation will increase and the transfer day will be fixed according to the ovulation day.
Hormone supplementation is necessary. (every other day when using the patch, consecutive days when using the gel etc.)	Less use of hormone agents.

If the endometrium does not thicken, the transfer will be discontinued.